A product introduction of adhering thermometer "Puri Band"

Table of Contents









- 1. What is a thermometer attached?
- 2. Puri Band Principle And Test
- 3. Puri Band Certification And Patent
- 4. Puri Band Safety (MSDS) data
- 5. How to Use the Puri Band

1. What is a thermometer attached?

- **a** thermometer that can be checked by color instead of a digital thermometer.
- a thermometer that attaches a new concept to change the stereotype of an existing thermometer.

Changes in The Thermometer









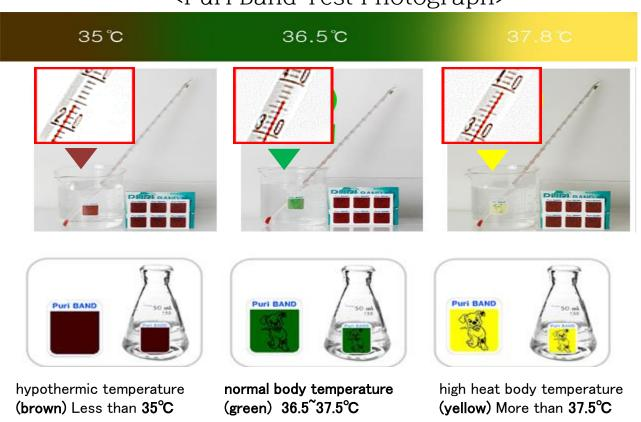


- "A band that instantly changes color when it touches the skin and can detect high heat immediately."
- For measuring the body temperature of a high-heat test
- Skin-adhesion band with Zion pigment that changes color depending on
- temperature
 - Application of proven product materials to ensure product reliability
 - Inventions Patent Application Products

2. Puri Band Principle And Test

The color of the band changes with body temperature. At high temperatures, it turns yellow, but at normal body temperature, it returns to green.

<Furi Band Test Photograph>



3. Puri Band Certification And Patent

- **Medical Device Registration**: Korea's first registration of a "color-marked thermometer" under the Medical Devices Act
- **Patent Application:** Domestic patent "body temperature measuring band using Zion pigment", "Ink composition for animal temperature reduction including Zion pigment"
- **Registration of trademark application**: "Puri Band 퓨리밴드"







< medical equipment manufacturing license >

< medical equipment sales certificate> < medical device manufacturing item report>

3. Puri Band Certification: USA's FDA

■ FDA certification : 2020.6.9

CERTIFICATE OF FDA REGISTRATION



HEREBY CERTIFY THAT

PURITECH

HAS SUCCESSFULLY COMPLETED THE FDA REGISTRATION

FOR

OWNER/OPERATOR NUMBER: 10075194 MEDICAL DEVICE LISTING NUMBER (MDL/LST):

MDL/LST Product 510K Class GMP/UDI Device Name Code

D407551 FQZ Exempt 1 Yes Puri Band

FDA US AGENT

IRC USA www.IRC-US.com

Charle Mack


PRINCIPAL ENGINEER


CERTIFICATE NO.: IRC-PT-202006



4. Puri Band Safety (MSDS) data

- Puri Band MSDS Data (Separate attachment of the entire original text)
- Material health and safety data on adhesives and fabrics that are directly in contact with the skin





5. How to Use the Puri Band



1) Take off

[Step. 1]

- Open the case and pull out the Pury Band.
- Take off one Puri Band.



2) Put on

[Step. 2] -----

It is used by attaching it directly to places where body temperature can be easily transferred, such as wrists and neck areas.



3) Check its color

[Step. 3]

When attached, the color of the band changes with body temperature. For normal body temperature, it turns green. If it turns yellow, it means that you have a high fever of more than 38.5 degrees, so you need to see a nearby medical institution.

Thank You